TYCO ELECTRONICS UK LTD. UK GENDER PAY GAP REPORT 2023







WELCOME

A MESSAGE FROM OUR UK HR LEADER

At Tyco Electronics UK Ltd. (the Company) and across TE Connectivity our employees are crucial to our success, and we are committed to a welcoming and supportive workplace that enables all employees to thrive. This includes paying all employees competitively, fairly, and equitably.

We center our work around four key pillars: Employee Experience — with a focus on building inclusion into every part of the employee journey; Employer Brand —which focuses on recruiting the best and most diverse talent; Community Impact — which focuses on how we give back to our communities; and Business Partnership — where we focus on expanding our diverse supplier base and impacting policies and processes to increase inclusion across TE. This way, our focus on inclusion and diversity is felt at every level of the organization. I am proud of the progress that TE has made on all these fronts.

We are pleased to share our 2023 UK Gender Pay Gap Report for the Company.

Gemma Cuckow

— Gemma Cuckow, HR Manager, Regional Partnering, UK

EVERY CONNECTION COUNTS



WHAT IS UK GENDER PAY GAP REPORTING?

As one of our key values, TE Connectivity compensates its employees fairly and equitably based on performance, with equal pay for equal work. We maintain robust policies and practices reinforcing our commitment, including analyses from outside experts, with oversight from our Board and senior leaders.

The UK Gender Pay Gap Report, consistent with the requirements from the UK Equality Act of 2010, are not focused on pay equity but represent an aggregate view of all employees in the Company. This law requires employers with 250 or more employees to examine and publish their gender pay and participation gaps.

Closing the overall gender pay gap is different to ensuring equal pay for equal work. It involves making sure that men and women are represented at all levels throughout the Company, particularly in leadership roles which tend to carry higher market rates of pay. At the Company we are committed to taking steps to ensure that we are attracting, hiring and promoting diverse talent throughout the Company, so we can make progress towards closing the representation gap which is reflected in the pay report.



PAY EQUITY

Compares the pay between men and women doing equal jobs with similar experience, skills, and performance

MEAN PAY GAP

Compares the average pay between men and women across the Company

MEDIAN PAY GAP

Compares the earnings of the middle employee for one group (e.g., men) to the middle earner in another group (e.g., women) across the Company.





WE ARE PROUD OF OUR EMPLOYEESS

For the 2023 UK Gender Pay Gap reporting period there were 1,118 employees in the Company. Our employees work across 5 manufacturing sites or remotely from home. Our employees in the UK work in 18 different job functions ranging from Manufacturing, to Legal, Engineering and Technology, Customer Service, Sales & Product Management roles.

OUR WORKFORCE AT-A-GLANCE 2023 EMPLOYEES 1,118 JOB FUNCTIONS 18 5

OUR DATA AT-A-GLANCE



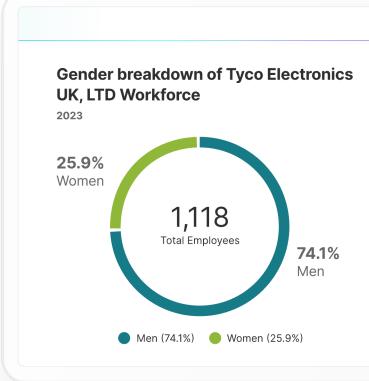
HOURLY EARNINGS

5 APRIL 2023



BONUS EARNINGS

12-MONTH PERIOD





GENDER PAY GAP REPORTING

What is it?

The gender pay gap shows the difference between the hourly earnings (including base pay, bonuses, and other covered allowances) of men and women employed by the Company in April 2023. A gender pay gap can be caused by several factors including the under-representation of women in senior positions in the Company.

It is important to note that this is different to the issue of equal pay, which is the legal requirement to pay men and women the same for equal work. The result of TE Connectivity's 2023 Enterprise review of equal pay for equal work showed no marked gaps in base pay, target total direct compensation, and actual total direct compensation.



MEAN	2022	2023	%
	16.8%	20.8%	+4.0%
MEDIAN	²⁰²² 19.8%	2023 23.2%	% +3.4%

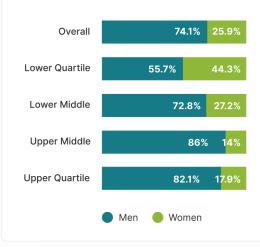
The Company's gender pay gap is the result of the structure of the Company where women are under-represented at senior levels. In April 2023 18% of the Company's Director level roles and above were held by women.

PAY QUARTILES

What are they?

The Pay Quartiles show the percentage of men and women in each pay quartile, as an aggregate, across the Company.







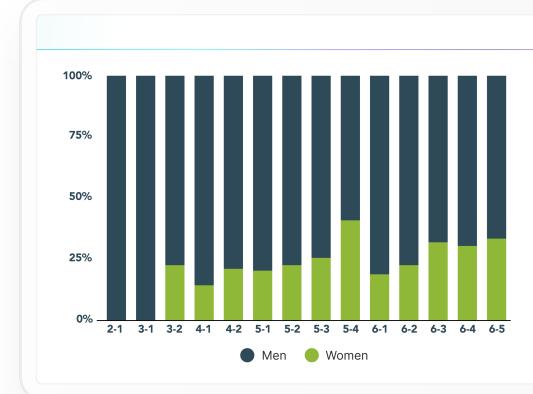
A DEEPER LOOK AT REPRESENTATION, BY LEVEL

As we noted, the hourly pay and quartile differences are primarily due to the numbers of women in senior and leadership roles. During this reporting period, women comprised 25.9% of all the Company employees. We are actively working to recruit, hire and further develop more women in leadership roles and to make the Company an attractive place for women to work. Below are some of the steps we have taken to drive gender diversity across the Company:

- > I&D incorporated into all enterprise leadership development
- Scorecards with business-relevant diversity metrics to drive accountability
- ➤ Inclusive leadership and mitigation of bias reinforced in all talent processes
- Introduction of Peppy Services Women's Health/ Menopause services

In fact, since our last report we have increased the percentage of women by 3.6% overall. While many of these new hires have been for more entry-level roles, we have increased the percentage of women in the Upper Middle quartile by 2.2%.

PERCENTAGE OF MEN AND WOMEN BY LEVEL





BONUS PARTICIPATION

What is it?

The percentage of men and women who received a bonus during the 12-month period leading up to 5 April 2023.



MEN 2023 **92.3%**

WOMEN

2023

86.2%

Our bonus plans are open to all.

All men and women in the Company are eligible to participate in one of the global bonus schemes, if they are employed by the threshold date and are meeting performance expectations to receive a bonus payment.

The difference above is due to new entrants joining the Company after the threshold date.

BONUS DIFFERENCES

What is it?

The percentage difference in bonus received by men and women during the 12-month period leading up to 5 April 2023, as a percentage of the bonus received by men.

MEAN	²⁰²² 53.7 %	2023 53.0 %	% -0.7%
MEDIAN	2022	2023	%
	-7.0%	3.4%	+10.4%

The median data shows that there is a small difference between what women and men receive in favour of men. The mean bonus gap is markedly higher and favours men. This is the result of more men being employed in senior positions, where the bonus/incentive component is a more significant lever of the total compensation package. Differences in bonuses can also be attributed to our focus on actual rather than target bonuses. Consequently, variations in business unit performance can justify discrepancies in bonuses between men and women, based on the distribution of men and women across high- and low-performing Business units.



PAY TRANSPARENCY AND EQUITY

At the Company and across TE Connectivity, we view pay transparency and pay equity as critical aspects of an inclusive and equitable work environment.

As part of our dedication to both, we regularly publish pay gap reports in various countries where we operate, including but not limited to the United Kingdom, Ireland, Japan, and France. These reports help emphasize our commitment to pay transparency and provide us an opportunity to highlight our progress from year to year.

We also invest our resources in creating a workplace that is fair, inclusive, and accurately values every individual's contribution.

Our compensation programs and policies are thoughtfully designed to ensure both competitive and equitable pay, grounded in the responsibilities of individual roles, company performance, and individual achievements—and agnostic of gender, race, ethnicity, or other individual demographics.

Our commitment to a proactive and strategic approach to preventing pay disparities includes:

Continuous Reviews:

We constantly monitor our pay practices, job classifications, and performance and talent management processes to ensure that all employees are paid fairly and competitively.

Third-party Expertise:

We engage unbiased experts to conduct pay equity analyses, to keep pace with the ever-evolving regulatory landscape and industry best practices, as well as ensure that our methodologies align with the latest accepted standards.

Addressing Disparities:

We are deeply committed to addressing the underlying root causes of pay gaps, so that we can take swift and decisive action to rectify any disparities when they are identified.

Prevention Mechanisms:

Our primary objective is to have policies and programs in place that prevent pay inequities from arising in the first place. Continuous reviews of our processes help, but so do unbiased performance evaluation practices, as well as ongoing diversity and inclusion training.













OUR COMMITMENT SHOWS IN OUR PAY EQUITY RESULTS

Pay equity compares the pay of men and women who are peers considering factors like career band and level, location, tenure, performance, and experience.

TE Connectivity routinely analyses pay to ensure equity. As detailed earlier – the results of our 2023 Enterprise review of equal pay for equal work showed no marked gaps in base pay, target total direct compensation, and actual total direct compensation.

We continue to focus on how we can increase opportunities for all employees to advance their careers. In tandem, these efforts will strengthen our culture of trust and transparency at the Company and across TE Connectivity.



SYNDIO

To advance our commitment to pay equity, we're partnering with Syndio, the leading workplace equity technology platform, to measure pay equity. We are proud that our 2023 results remain consistent with our results in 2022, which also reflected no marked gaps in base pay, target total direct compensation, and actual total direct compensation.



GENDER PAY GAP STATUTORY DISCLOSURE

TE Connectivity has 1 legal entity in the UK, Tyco Electronics UK Ltd, with more than 250 employees. Under the regulations we are required to report our Gender pay Gap for this entity.

	GENDER PAY GAP	BONUS	BONUS PARTICIPATION
MEDIAN 2023	23.2%	3.4%	92.3%
MEAN 2023	20.8%	53.0%	women 86.2%

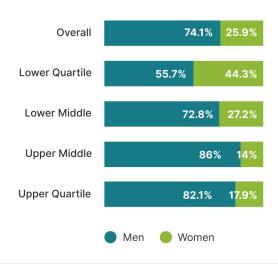
Declaration

I confirm that the Company's 2023 gender pay gap calculations are accurate and meet the requirements of the regulations.

Stephen Cooper - Legal Entity Controller, Tyco Electronic UK



Pay Quartiles of Tyco Electronics UK, LTD Workforce







Tyco Electronics UK Ltd

Gender Pay Gap Report – 2023

